

43216 - X-Tray Bracket Set for Stealth Bar.

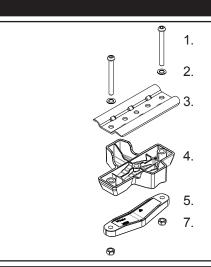
## **Parts List**

Item	Component Name	Part No.	Qty
1	M6 x 60mm Socket Head Cap Screw	B122	8
2	M6 x 12.5mm Flat Washer	W003	8
3	Top Plate	SP046	4
4	Universal Top Pad	CA1418	4
5	Lower Clamp	M530	4
7	M6 Nyloc Nut	N013	8
8	Instructions	R964	1

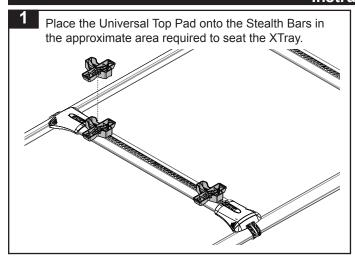
Note: For use Rhino-Rack XTrays RMCB01/02.

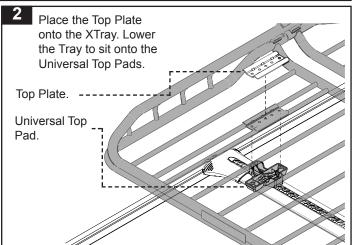
**Tools Required:** 

5mm Allen Key (provided in XTray Kit)

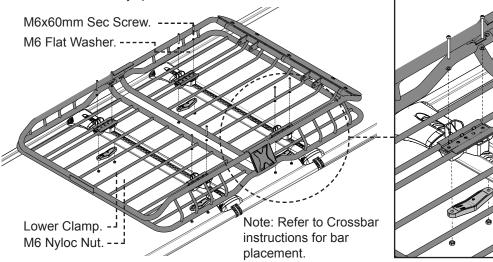


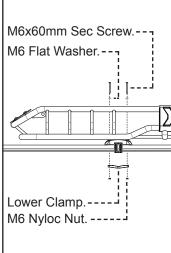
## Instructions





Place the XTray onto your roof racks, adjusting bracket position so the Assembly sits evenly on top of the racks. Place the Lower Clamp on the underside of the crossbar. Fix in place with hardware provided. Check fixtures are tight before use. Ensure it is evenly spaced.





3 Pike Street, Rydalmere, NSW 2116, Australia. (Ph) (02) 9638 4744 (Fax) (02) 9638 4822

Document No: R964 Prepared By: Kayle Everett Authorised By: Chris Murty

Fit Time: 5min Issue No: 01 Issue Date: 29/02/16

These instructions remain the property of RhinoRack Australia Pty. Ltd. and may not be used or changed for any other purpose than intended.